

CYP4F2 rabbit pAb

Cat No.:ES2111

For research use only

Overview

Product Name	CYP4F2 rabbit pAb	
Host species	Rabbit	
Applications	WB;IHC;IF;ELISA	
Species Cross-Reactivity	Human;Rat;Mouse;	
Recommended dilutions	Western Blot: 1/500 - 1/2000.	
	Immunohistochemistry: 1/100 - 1/300. ELISA:	
	1/40000. Not yet tested in other applications.	
Immunogen	The antiserum was produced against synthesized	
	peptide derived from human CYP4F2. AA	
	range:41-90	
Specificity	CYP4F2 Polyclonal Antibody detects endogenous	
	levels of CYP4F2 protein.	
Formulation	Liquid in PBS containing 50% glycerol, 0.5% BSA and	ł
	0.02% sodium azide.	
Storage	Store at -20°C. Avoid repeated freeze-thaw cycles.	
Protein Name	Leukotriene-B(4) omega-hydroxylase 1	
Gene Name	CYP4F2	
Cellular localization	Microsome membrane ; Peripheral membrane	
	protein . Endoplasmic reticulum membrane ;	
	Peripheral membrane protein .	
Purification	The antibody was affinity-purified from rabbit	
	antiserum by affinity-chromatography using	
	epitope-specific immunogen.	
Clonality	Polyclonal	
Concentration	1 mg/ml	
Observed band	60kD	
Human Gene ID	8529	
Human Swiss-Prot Number	P78329	
Alternative Names	CYP4F2; Leukotriene-B(4) omega-hydroxylase 1;	
	CYPIVF2; Cytochrome P450 4F2; Cytochrome	
	P450-LTB-omega; Leukotriene-B(4)	
	20-monooxygenase 1	
Background	This gene encodes a member of the cytochrome	
3		



+86-27-59760950

ELKbio@ELKbiotech.com

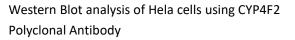
www.elkbiotech.com

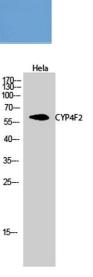
23-2, No.388 Gaoxin 2nd Road, Wuhan East Lake Hi-tech Development Zone, Hubei , P.R.C



P450 superfamily of enzymes. The cytochrome P450 proteins are monooxygenases which catalyze many reactions involved in drug metabolism and synthesis of cholesterol, steroids and other lipids. This protein localizes to the endoplasmic reticulum. The enzyme starts the process of inactivating and degrading leukotriene B4, a potent mediator of inflammation. This gene is part of a cluster of cytochrome P450 genes on chromosome 19. Another member of this family, CYP4F11, is approximately 16 kb away. [provided by RefSeq, Jul 2008],

Western Blot analysis of various cells using CYP4F2 Polyclonal Antibody





KDa Hela Jurkat

CYP4F2

118

90

50

39

27

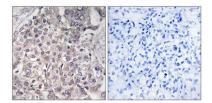


www.elkbiotech.com

23-2, No.388 Gaoxin 2nd Road, Wuhan East Lake Hi-tech Development Zone, Hubei , P.R.C



Immunohistochemistry analysis of paraffin-embedded human liver carcinoma, using Cytochrome P450 4F2 Antibody. The picture on the right is blocked with the synthesized peptide.





+86-27-59760950

ELKbio@ELKbiotech.com

www.elkbiotech.com

23-2, No.388 Gaoxin 2nd Road, Wuhan East Lake Hi-tech Development Zone, Hubei , P.R.C