

## ATF-2 rabbit pAb

Cat No.: ES1721

For research use only

## Overview

**Immunogen** 

Specificity

Product Name ATF-2 rabbit pAb

Host species Rabbit

**Applications** WB;IHC;IF;IP;ELISA **Species Cross-Reactivity** Human;Mouse;Rat

**Recommended dilutions** Western Blot: 1/500 - 1/2000.

Immunohistochemistry: 1/100 - 1/300.

Immunoprecipitation: 2-5 ug/mg lysate. ELISA: 1/10000. Not yet tested in other applications. The antiserum was produced against synthesized

peptide derived from human ATF2. AA range:29-78
ATF-2 Polyclonal Antibody detects endogenous

levels of ATF-2 protein.

Formulation Liquid in PBS containing 50% glycerol, 0.5% BSA and

0.02% sodium azide.

Storage Store at -20°C. Avoid repeated freeze-thaw cycles.

Protein Name Cyclic AMP-dependent transcription factor ATF-2

Gene Name ATF2

**Cellular localization** Nucleus. Cytoplasm. Mitochondrion outer

membrane. Shuttles between the cytoplasm and the

nucleus and heterodimerization with JUN is

essential for the nuclear localization. Localization to the cytoplasm is observed under conditions of

cellular stress and i

**Purification** The antibody was affinity-purified from rabbit

antiserum by affinity-chromatography using

epitope-specific immunogen.

ClonalityPolyclonalConcentration1 mg/mlObserved band52kDHuman Gene ID1386Human Swiss-Prot NumberP15336

Alternative Names ATF2; CREB2; CREBP1; Cyclic AMP-dependent

transcription factor ATF-2; cAMP-dependent




+86-27-59760950 ELKbio@ELKbiotech.com

www.elkbiotech.com



**Background** 

transcription factor ATF-2; Activating transcription factor 2; Cyclic AMP-responsive element-binding protein 2; CREB-2; cAMP-responsive element-binding pro activating transcription factor 2(ATF2) Homo sapiens This gene encodes a transcription factor that is a member of the leucine zipper family of DNA binding proteins. The encoded protein has been identified as a moonlighting protein based on its ability to perform mechanistically distinct functions This protein binds to the cAMP-responsive element (CRE), an octameric palindrome. It forms a homodimer or a heterodimer with c-Jun and stimulates CRE-dependent transcription. This protein is also a histone acetyltransferase (HAT) that specifically acetylates histones H2B and H4 in vitro; thus it may represent a class of sequence-specific factors that activate transcription by direct effects on chromatin components. The encoded protein may also be involved in cell's DNA damage response independent of its role in transcriptional regulation. Several alternatively spliced transcript variants have been found for this gene [provided by RefSeq, Jan 2014



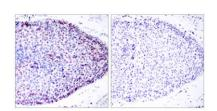
+86-27-59760950

Western Blot analysis of various cells using ATF-2 Polyclonal Antibody

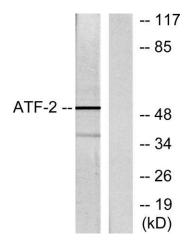


ELKbio@ELKbiotech.com





Immunohistochemistry analysis of paraffin-embedded human breast carcinoma tissue, using ATF2 Antibody. The picture on the right is blocked with the synthesized peptide.



+86-27-59760950

Western blot analysis of lysates from HeLa cells, using ATF2 Antibody. The lane on the right is blocked with the synthesized peptide.

